### PUBLIC FIXED INCOME

# Mortgage-Backed Securities: A Timely Opportunity

## INSIGHTS

Uncertainty over the direction of interest rates has led to a significant widening of spreads in the agency mortgage-backed securities market, creating a potentially attractive opportunity for investors.



Alan Alegado Senior Director, Securitized Trading



Doug Trevallion II, CFA Head of Global Securitized & Liquid Products



Yulia Alekseeva, CFA Portfolio Manager & Head of Securitized Credit Research

Powerful but oscillating technical forces have driven the mortgage-backed securities market in recent years. First, in the wake of the pandemic in 2020 and 2021, the U.S. Federal Reserve (Fed) and banks added roughly \$2 trillion in mortgage-backed securities (MBS), crowding out other investors. In 2022, as the Fed reversed course and began raising rates to douse escalating inflation, relative value buyers began to dominate demand. Today, with the Fed taking a steadier course, and with MBS spreads and yields at or near their most attractive levels in more than a decade, we believe valuations are at a level that create a timely opportunity.

# Where the Market is Now

The Fed's 18-month hiking cycle and uncertainty around the effects of that policy on economic growth and inflation have led to a sustained period of interest-rate volatility. This has significantly widened agency MBS spreads versus U.S. Treasuries and corporates, presenting an attractive opportunity for investors to increase agency MBS weightings in core asset allocations. Currently, agency MBS represents about 20% of the U.S. fixed income market, second only to U.S. Treasuries in size and liquidity; it also represents about 25% of the Bloomberg Barclays Aggregate Index.

MBS spreads<sup>1</sup> versus Treasuries have been trading between 160 and 190 basis points (bps), versus a 10-year average spread of 103 bps, levels that are exceedingly unusual (in the 99th percentile)<sup>2</sup>. Option-adjusted spreads (OAS), which account for the embedded options in which investors are short, currently are at about 65 bps, versus a 10-year average of 14 bps, putting that measure in the 99th percentile. Valuations rarely have been this wide, and we have only seen these levels twice since the global financial crisis—when pandemic shutdowns began, and during the spate of regional bank failures in early 2023.



#### Figure 1: Agency MBS Spreads

- 1. Current coupon MBS is derived from MBS coupons that trade above and below par. Current coupon 30Y MBS spread is quoted vs. a blended 5 and 10-year U.S. Treasury rate.
- 2. As of October 31, 2023.

Source: MS Research. As of October 31, 2023.



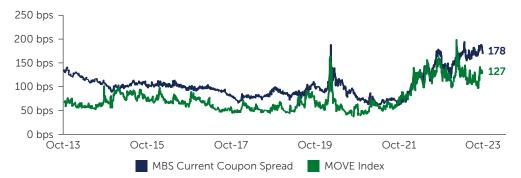
## How We Got Here

In 2022, as the Fed began one of its most aggressive hiking cycles in history and started taking steps aimed at quantitative tightening, the central bank allowed the size of its balance sheet to shrink without paydown reinvestment. The subsequent selloff in rates and inversion of the yield curve culminated in the failures of Silicon Valley Bank and Signature Bank in March 2023. Given its exposure to rates and interest rate volatility, the agency MBS sector was heavily buffeted by monetary policy tightening and shifting supply/demand technical forces.

In April, FDIC liquidations began after the insurance fund began to sell the \$114 billion in MBS assets kept in receivership after the bank failures.

As the two largest holders of MBS—the Fed and banks—moved out of the market, the bulk of the responsibility to absorb the organic MBS supply, as well as the FDIC liquidations of regional bank portfolios, fell to relative value buyers including asset managers, hedge funds, and REITs. The market was able to absorb the supply surprisingly well given money managers' underweight positioning in the sector. The coupons that were sold by the FDIC were a large portion of the MBS index, and money managers were able to use this supply to cover shorts, moving positioning to 8%–10% overweight MBS and 24% underweight Treasuries as of September.<sup>3</sup>

Today, given current valuations, we believe there is an opportunity to add agency MBS at some of the most compelling spreads and yields seen in over a decade. The technical factors that have driven valuations are subsiding, and for investors with a medium to longer-term time horizon, current conditions present a potentially attractive entry point. In addition, given that agency MBS is considered a "short volatility" asset, buying mortgages is one way to express the view that interest rate volatility will come down over time, which should benefit MBS valuations.

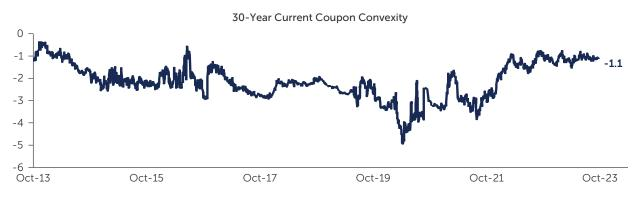


#### Figure 2: Agency MBS Spreads vs. Rate Volatility

Source: The MOVE Index measures U.S. bond market volatility by tracking a basket of OTC options on U.S. interest rate swaps. The Index tracks implied nominal yield volatility of a yield curve weighted basket of at-the-money one-month options on the 2-year, 5-year, 10-year and 30-year constant maturity interest rate swaps.

3. Citi Research, Multi-Asset Strategy. As of October 20, 2023.

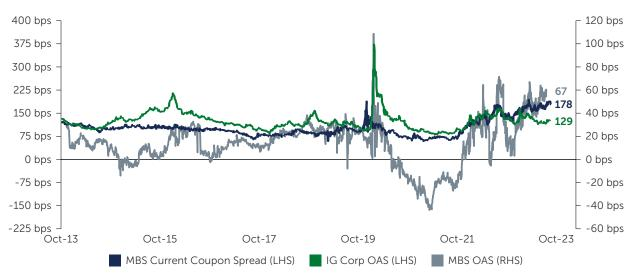
Supply technicals are improving as well. FDIC sales are complete, new-home building has slowed to multi-decade lows and the rise in mortgage rates to 7.72%<sup>4</sup> has virtually eliminated refinance activity. Organic supply is expected to remain muted if interest rates remain at current levels, making the supply picture even more manageable. As a result, the negative convexity of agency MBS is more favorable now as a higher interest rate environment should limit prepayment risks.





Source: Citi Velocity. As of October 31, 2023.

Given the current environment, agency MBS looks particularly compelling when compared to investment grade (IG) corporates. When comparing IG corporate option-adjusted spreads to MBS current coupon spreads and MBS option-adjusted spreads, both MBS comparisons to IG flash cheap. Over a 10-year period, IG corporate spreads have picked, on average, 21 bps when compared to MBS current coupon spreads—but are now trading 50 bps inside of MBS (2nd percentile). When comparing IG corporates to MBS option-adjusted spreads, IG corporates have picked, on average, 110 bps but are currently only picking 62 bps (1st percentile). Should rates remain higher for longer and the U.S. tip into a recession, the liquidity and government guarantee should benefit agency MBS relative to corporate bonds.





4. Source: Freddie Mac U.S. Mortgage Market Survey, 30-Year Homeowner Commitments.

Source: MS Research. As of October 31, 2023.

## **Risk Considerations**

While the current picture for agency MBS is appealing, two risks stand out: inflation surprises to the upside and continued strength in the consumer and labor markets that would lead the Fed to resume rate hiking. These scenarios would keep interest rate volatility elevated for longer than expected, posing a continued headwind for agency MBS. From an investor positioning standpoint, given that money managers are already overweight MBS versus Treasuries, we would need to see continued fixed income flows or a further reallocation from corporates to maintain current levels of MBS demand and to keep spreads from widening further. Lastly, given the recent move higher in rates, it is unlikely that bank demand will resume anytime soon. Banks also are likely to be conservative with paydown reinvestment until more clarity comes to regulation in the wake of the regional bank failures. While bank deposit outflow have moderated, which could lead to a recovery in bank demand, the timing of that recovery is uncertain.

"Given current valuations, we believe there is an opportunity to add agency MBS at some of the most compelling spreads and yields seen in over a decade."

## Key Takeaway

With growing expectations that the Fed will take a steadier course in the months ahead, we believe the current environment has given way to a timely and potentially compelling opportunity in agency MBS—particularly given the improving technical backdrop and historically high yields and spreads currently on offer. Barings is a \$347+ billion\* global investment manager sourcing differentiated opportunities and building long-term portfolios across public and private fixed income, real estate and specialist equity markets. With investment professionals based in North America, Europe and Asia Pacific, the firm, a subsidiary of MassMutual, aims to serve its clients, communities and employees, and is committed to sustainable practices and responsible investment.

#### IMPORTANT INFORMATION

Any forecasts in this document are based upon Barings opinion of the market at the date of preparation and are subject to change without notice, dependent upon many factors. Any prediction, projection or forecast is not necessarily indicative of the future or likely performance. Investment involves risk. The value of any investments and any income generated may go down as well as up and is not guaranteed by Barings or any other person. **PAST PERFORMANCE IS NOT NECESSARILY INDICATIVE OF FUTURE RESULTS.** Any investment results, portfolio compositions and or examples set forth in this document are provided for illustrative purposes only and are not indicative of any future investment results, future portfolio composition or investments. The composition, size of, and risks associated with an investment may differ substantially from any examples set forth in this document. No representation is made that an investment will be profitable or will not incur losses. Where appropriate, changes in the currency exchange rates may affect the value of investments. Prospective investors should read the offering documents, if applicable, for the details and specific risk factors of any Fund/Strategy discussed in this document.

Barings is the brand name for the worldwide asset management and associated businesses of Barings LLC and its global affiliates. Barings Securities LLC, Barings (U.K.) Limited, Barings Global Advisers Limited, Barings Australia Pty Ltd, Barings Japan Limited, Baring Asset Management Limited, Baring International Investment Limited, Baring Fund Managers Limited, Baring International Fund Managers (Ireland) Limited, Baring Asset Management (Asia) Limited, Baring SICE (Taiwan) Limited, Baring Asset Management Switzerland Sarl, Baring Asset Management Korea Limited, and Barings Singapore Pte. Ltd. each are affiliated financial service companies owned by Barings LLC (each, individually, an "Affiliate"). Some Affiliates may act as an introducer or distributor of the products and services of some others and may be paid a fee for doing so.

NO OFFER: The document is for informational purposes only and is not an offer or solicitation for the purchase or sale of any financial instrument or service in any jurisdiction. The material herein was prepared without any consideration of the investment objectives, financial situation or particular needs of anyone who may receive it. This document is not, and must not be treated as, investment advice, an investment recommendation, investment research, or a recommendation about the suitability or appropriateness of any security, commodity, investment, or particular investment strategy, and must not be construed as a projection or prediction.

Unless otherwise mentioned, the views contained in this document are those of Barings. These views are made in good faith in relation to the facts known at the time of preparation and are subject to change without notice. Individual portfolio management teams may hold different views than the views expressed herein and may make different investment decisions for different clients. Parts of this document may be based on information received from sources we believe to be reliable. Although every effort is taken to ensure that the information contained in this document is accurate, Barings makes no representation or warranty, express or implied, regarding the accuracy, completeness or adequacy of the information.

Any service, security, investment or product outlined in this document may not be suitable for a prospective investor or available in their jurisdiction.

#### Copyright and Trademark

Copyright © 2023 Barings. Information in this document may be used for your own personal use, but may not be altered, reproduced or distributed without Barings' consent.

The BARINGS name and logo design are trademarks of Barings and are registered in U.S. Patent and Trademark Office and in other countries around the world. All rights are reserved.

#### LEARN MORE AT BARINGS.COM

\*As of September 30, 2023 23-3220601