

April 2021

# "The Best of All Possible Worlds!"

MONTHLY MACRO DASHBOARD









# **Table of Contents**

Outlook	3
What Changed	4
Monthly Spotlight: Consumer Outlook	5
U.S. Overview	6-8
Europe Overview	9-11
Asia Pacific Overview	12-14
Scenario Descriptions	15-17
Scenario Matrix	18-20

### **April Outlook: "The Best of All Possible Worlds!"**

Clearer evidence is emerging that in most major economies the joint monetary, fiscal, and health policy response to the pandemic is proving faster, bigger, and better-targeted than we expected. Fiscal policy has managed to minimize income damage. Savings and wealth have grown for most households, and more support is coming. Monetary policy kept credit and money growing faster than expected, and corporates of all sizes have benefited, replenishing their cash buffers. Finally, vaccination programs are reducing contagion and fatality rates much faster than what was expected only two months ago.

As a consequence, the damage inflicted appears smaller and the scars look less deep than we feared. We call our new central scenario "The Best of All Possible Worlds!" because the next 12-18 months look likely to deliver strong growth and low inflation. Developed market economies should exit lockdowns in the next two quarters, providing an ideal summer for spending households' extra savings. Cheap funding and an improving outlook will likely maintain the current momentum behind corporate investment. Public investment will add to it. All this should be good for risk assets with smaller exposure to rising interest rates like value stocks, high yield credit and private assets, but more challenging for duration.

The economy will not overheat, because policy largesse is still filling the hole blown by COVID on activity and labor markets: in manufacturing, capacity utilization and hours worked are still well below pre-crisis levels, strong balance sheets on aggregate may mask weakness in some struggling sectors, and household savings rates will remain higher than normal amid lingering uncertainty. Cognizant of this, central banks will look through temporary signs of overheating, keeping the helm straight towards accommodation until unmistakable signs of closing GDP and employment gaps.

We attach a 50% probability to "The Best of All Possible Worlds!" but we put it in quotation marks because we are not

convinced that current policies will make this sustainable beyond our current time frame; we will need to see strong signs of higher potential global growth to abandon the irony in our tone of voice.

For now, however, labor markets have started healing fast even in the most COVID-impacted sectors, and consumers have kept consuming all throughout the pandemic, with their confidence rebounding to 2019 ranges. Where consumption is still lagging, exports and investment fueled a sharp manufacturing rebound. Industrial production is now back at pre-crisis levels and survey data is pointing toward more to come.

The main risk to our central scenario is Inflation Anxiety, a market overreaction to rising prices that upsets the smooth transition toward a full employment regime, to which we assign a 30% probability. Inflation flare-ups may prove temporary, but the world could still shift towards the self-fulfilling prophecy of volatile markets, high-risk premia, and slower growth. As John Maynard Keynes famously said, markets can remain irrational longer than you can remain solvent. With earlier rate hikes and sharply higher inflation becoming priced in the U.S. yield curve, the Fed would have a harder time staying the course, resulting in tighter financing conditions and headwinds to growth. Over-levered corporates and mismanaged Emerging Markets may snap under the pressure.

We still attach a 20% probability to a more disappointing outcome, what we call Gravity Prevails. The consumer binge that everyone expects could prove short-lived as households save more for an uncertain future. Firms' investments could be curtailed or constrained to adapt to new consumption patterns, rather than expanding production. America's infrastructure talk or Europe's new recovery fund might stumble. We could then find out that most of the recovery is already largely behind us, as many sectors are already operating at full speed. Government support may fade faster than we expect, too, if old political debates re-emerge.



### What Changed in March

#### WHAT'S NEW

- Government support has been so large that it has allowed economies to deal with the latest lockdowns, with less damage inflicted than a year ago
- In the U.S., vaccine rollout has been faster than expected, while in Europe the vaccine outlook has improved
- China's deleveraging campaign is becoming increasingly visible as China HY and equity markets underperform

#### WHAT WE LEARNED

- Policy support and vaccine deployment in the U.S. benefited the dollar
- Even if vaccinations have yet to bring herd immunity and reopening of the most COVID-impacted sectors has been partial, hiring in these sectors has picked up considerably in the U.S.
- Uneven vaccine distributions will penalize those countries that do not have access to supply

#### WHAT WE ARE HEARING FROM OUR TEAMS

- Domestic policy challenges and pandemic lockdowns in EMs proved more difficult to overcome
- Companies are finding revenues are strong but worry about margins amid rising costs
- Credit quality seems to be improving in many sectors

#### WHAT WE ARE WATCHING

- Whether markets overreact to base effects temporarily boosting inflation and growth
- New COVID waves or summer travel restrictions
- Vaccine distribution
- · Labor compensation in the U.S.
- EMs forced to end accommodation



### Monthly Spotlight: All Hail the Spender of Last Resort

In the short term, a consumption boom is likely in the U.S. while less stimulus may deliver a more normal recovery in Europe.

# CHANGE IN INCOME BY QUINTILE (CARES ACT & EMERGENCY COVID RELIEF ACT)

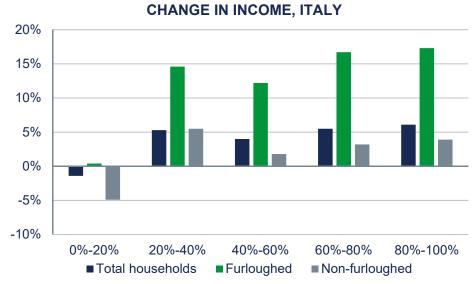
Income Quintile	Average Income	Change in Income
Bottom 20%	\$12,000	83.8%
20%-40%	\$32,800	21.8%
40%-60%	\$56,800	3.7%
60%-80%	\$93,400	-0.5%
80%-100%	\$218,700	-4.2%

<sup>\*</sup>Assumes that unemployment benefits are received for maximum number of weeks allowed in each bill at the maximum benefit allowed by the 'average' U.S. state.

Calculations also assume that stimulus checks are received by the bottom four income quintiles.

In the U.S., fiscal support packages drove income up 12% above pre-crisis levels when 9.5 million Americans are still out of a job. U.S. policies have been very progressive; income support from the CARES Act and the Emergency COVID Relief Act left the lowest 60% with more income than before the crisis, according to our calculations. While the highest earners did not see their incomes fully replaced, their purchasing power increased due to a rise in wealth. Here, the distributional effects have been very regressive: the vast majority of extra wealth has gone to the richest households. However, starting from very little accumulated wealth, even the lower quintiles appear to have managed to increase wealth and cash savings. Combined with the new stimulus bill, this should foster a near-term consumption boom, building a bridge to 2022. The next leg of the recovery will depend on the transition from fiscal stimulus to labor market recovery.

Source: Barings calculations, BLS, TrackTheRecovery.org, and Italian Treasury. As of March 9, 2021. Read more <u>here</u>.



\*Positive number represents a loss.

Fiscal support in Europe did not make up for 100% of income losses. The impact varied widely by country, suggesting some countries are poised for a stronger consumption rebound, while others will see a more modest recovery. There were also substantial disparity in income losses borne by households with jobs in furloughed sectors versus the others. EU lower-income households were likely unable to create a buffer of savings during the lockdown, while richer ones increased their wealth considerably.

So, while richer households on both sides of the Atlantic increased their wealth during the pandemic, poorer households did so only in the U.S. This suggests a similar consumption boom is unlikely to materialize in Europe. Therefore, inflation dynamics should diverge, potentially strongly, between the U.S. and EU, and with them, interest-rate differentials and the euro-dollar exchange rate. This suggests there is not much downside for the dollar.



### **United States**

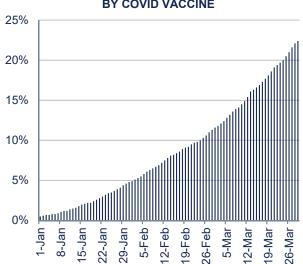






VACCINE ROLLOUT in the U.S. is progressing faster than initially expected...

## SHARE OF U.S. POPULATION COVERED BY COVID VACCINE



- Vaccine rollout is progressing at a much faster speed than originally expected, with 22.4% of the U.S. population already covered by the end of March.
- According to Bloomberg, if vaccine rollout continues at the current pace, it would take four more months to cover 75% of the population.
- If the rollout continues unabated, this suggests normality could be reached by the end of summer in the U.S.

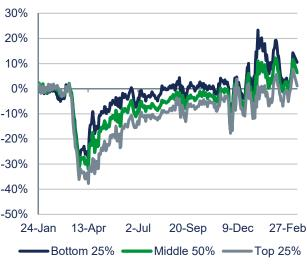
# ...leading CONSUMER CONFIDENCE to jump in March.



- A ramp up in vaccine rollout, easing of restrictions, and the disbursement of fiscal stimulus has led consumers to gain confidence in both current and future conditions.
- Intentions to buy big-ticket items such as autos, homes, and major appliances all rose in March, supporting the spending outlook.

# Combined with massive fiscal support, CONSUMER SPENDING remains strong and above pre-crisis levels.





- Fiscal support, reopenings, and improving consumer confidence are leading consumer spending across income-cohorts to remain strong and above year-ago levels.
- Some spending is set to shift from consumer staples to discretionary categories—such as dining out and traveling—as restrictions ease further.
- Pent-up savings and accumulated wealth as noted in the Monthly Spotlight on slide 5—should support a strong near-term consumption boom.



### **United States**







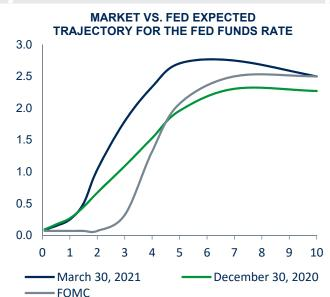
The hardest-hit sectors are seeing **EMPLOYMENT** improve more strongly than expected.

#### **CHANGE IN NONFARM PAYROLLS, THS**



- Pandemic-hit sectors such as leisure and hospitality, retail trade, and other services have already begun to recover more strongly than expected in February and March
- It won't take herd immunity for services sectors to begin recovering.
- The pace of improvement should accelerate as restrictions ease further and vaccines continue to roll out.

The brighter economic outlook has led markets to price in a FED RATE HIKE ahead of the FOMC...



- Market expectations for the trajectory of the Fed funds rate—measured as OIS rates adjusted for term premiums—have materially increased this year.
- Markets now expect the Fed funds rate to rise beginning in about a year; however, this is in stark contrast with FOMC messaging, which points to no rate hikes through 2023.
- With the Fed putting greater emphasis on the labor market, excess slack should keep the Fed accommodative, as they would prefer to be behind the curve than hike preemptively. BARINGS INVESTMENT INSTITUTE

### ...both of which have contributed to a rise in REAL YIELDS.



- While real yields remain negative, the brighter economic outlook, as well as markets not fully believing the FOMC, have led them higher over the past month.
- Financial conditions still remain favorable, though we will continue to watch this as tightening financial conditions would weigh on the outlook.
- · The Fed will try to avoid a taper tantrum with guidance, though it's not entirely within its power. Indeed, rising yields are already having an impact on EMs and the dollar.

Source: Haver, Bloomberg, and Cornerstone Macro. As of March 30, 2021.







#### **CONSENSUS FORECAST**

- Our view is largely in line with consensus for inflation for 2021 and 2022
- However, we see a stronger GDP and labor market recovery due to the brighter fiscal spending outlook, faster vaccine rollout, and a strong consumption boom

Economic Growth	04/05/2021	12/31/2018	12/31/2019	12/31/2020	2021 (E)	2022 (E)
Real GDP (Y/Y %)	-2.4	3.0	2.2	-3.5	5.7 ▲	4.0 ▲
Inflation						
CPI (Y/Y %)	1.7	2.5	1.8	1.2	2.4 ▲	2.2
Core PCE (Y/Y %)	1.4	2.0	1.7	1.4	1.8	1.9
Labor Market						
Unemployment (%)	6.0	3.9	3.7	8.1	5.6 ▼	4.4 ▼
Rates						
Fed Funds	0.13	2.38	1.63	0.13	0.25 ▼	0.35 ▲
2Y Treasury	0.18	2.52	1.57	0.12	0.31 🛦	0.62 ▲
10Y Treasury	1.73	2.72	1.92	0.92	1.71 ▲	2.02 ▲

 $Arrows\ indicate\ consensus\ estimate\ change\ compared\ to\ one\ month\ ago$ 





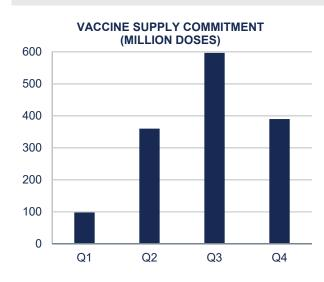




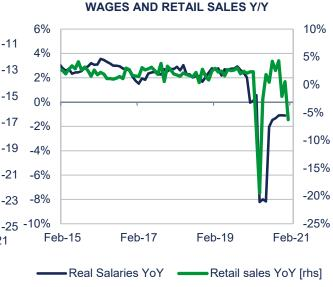
The pickup in vaccine supply should expedite VACCINATIONS...

... and put an end to lockdowns that have hurt CONSUMER CONFIDENCE...

...and are delaying the CONSUMPTION RECOVERY.







- Breaches of delivery contracts have been a major factor behind sluggish EU vaccinations (EU countries have used more than 90% of the doses received).
- With a commitment to deliver 360 million doses in Q2 and more in Q3, vaccinations should continue to speed up, as they have in recent weeks.
- EU vulnerable population should be protected by June, which would allow for a solid tourism season and recovery.

- The impact of slow vaccinations and extended lockdowns on consumer confidence has been evident.
- Confidence has not recovered much since last year, through.
- EU consumers' intentions to save are at all-time highs and major purchase plans are largely shelved, according to survey data.

- While employment has held up well throughout the pandemic, wages have suffered and remain well below pre-COVID levels.
- This, coupled with low consumer confidence, has clipped the wings of a consumption recovery that was sharp in the last part of 2020: retail sales have rolled over.

Source: Bloomberg and Haver. As of April 6, 2021









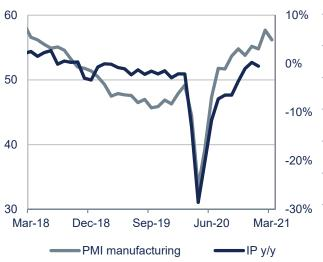
EXPORTS AND INVESTMENT are fueling a sharp rebound in manufacturing...

...and ACCUMULATED SAVINGS will support consumption when economies reopen.

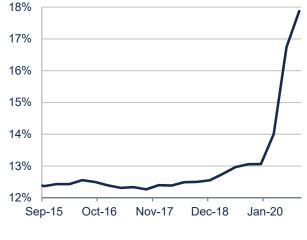
HOUSEHOLD SAVINGS

FISCAL SUPPORT remains exceptional in 2021.

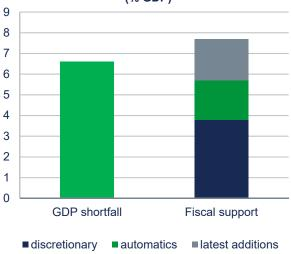




(% OF DISPOSABLE INCOME)



# GDP SHORTFALL AND FISCAL SUPPORT (% GDP)



- While consumption suffered, buoyant exports and resilient investment have kept demand for tradable industrial goods strong.
- This has provided a supportive backdrop for industries, in particular as industrial plants avoided lockdowns.
- Industrial production is now back at pre-COVID levels and PMIs suggests the acceleration will continue.
- Policy support allowed substantial savings and wealth accumulation, albeit skewed towards richer families with lower propensity to spend it (see Monthly Spotlight, slide 5).
- Reopening economies should provide a supportive backdrop for spending in goods and services favored by high-income households (dining out, travel, leisure), the sectors most impacted by the pandemic.
- Consumption should see a solid rebound in the second half of the year.

- Fiscal support should help close the GDP gap left by COVID.
- Between discretionary and automatic spending, and the latest measures announced in Italy and France, the fiscal impulse should reach almost 8% of GDP in 2021, higher than the gap between current euro area output and its end-of-2019 level.

Source: Bloomberg and Haver. As of April 6, 2021.







#### **CONSENSUS FORECASTS**

- Growth in the euro area should come at the top end of consensus expectations, at 5%, fueled by vaccine rollouts and full reopening of the economy in time for the tourism season
- U.K. growth will likely come in slightly below consensus, to 4.5%, as Brexit-related trade disruptions partially offset the effects of a speedy vaccination program

Economic Growth	04/05/2021	12/31/2018	12/31/2019	2020 (E)	2021 (E)	2022 (E)
EZ Real GDP (Y/Y %)	-4.9	1.9	1.3	-6.8 ▲	4.2	4.2 ▲
U.K. Real GDP (Y/Y %)	-7.3	1.2	1.5	-9.9	4.7 ▲	5.7 ▲
Inflation						
EZ CPI (Y/Y %)	1.3	1.8	1.2	0.3	1.5 ▲	1.2
U.K. CPI (Y/Y %)	0.4	2.5	1.8	0.9	1.6 ▲	1.9
Labor Market						
EZ Unemployment (%)	8.1	8.2	7.6	7.9	8.6 ▼	8.3 ▼
U.K. Unemployment (%)	5.0	4.1	3.8	4.4	6.0 ▼	5.4 ▼
Rates						
EZ Central Bank	0.00	0.00	0.00	0.00	0.00	0.00
EZ 2Y Note	-0.71	-0.62	-0.61	-0.72	-0.63 ▼	-0.50 ▼
EZ 10Y Bond	-0.33	0.24	-0.19	-0.57	-0.18 ▲	0.03 🛦
U.K. Central Bank	0.10	0.75	0.75	0.10	0.10	0.20
U.K. 2Y Gilts	0.07	0.74	0.53	-0.17	0.15 🛦	0.28 ▼
U.K. 10Y Gilts	0.79	1.27	0.82	0.19	0.81 🛦	1.02 ▲
Currencies						
EUR/USD	1.18	1.14	1.12	1.22	1.23 ▼	1.23 ▼
GBP/USD	1.39	1.27	1.33	1.37	1.40 ▼	1.43 ▼

 $Arrows\ indicate\ consensus\ estimate\ change\ compared\ to\ one\ month\ ago$ 

Note: Unemployment figures are annual averages.

Source: Bloomberg. As of April 5, 2021. (E)—Bloomberg private market consensus estimates.

\*Represents actual data.







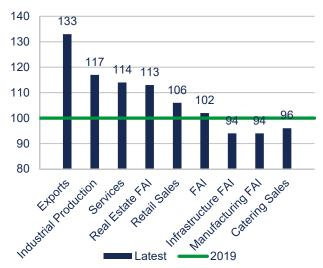


China's emphasis on DUAL CIRCULATION should allow it to better leverage its external strength...

...especially as most of the conditions are present for HOUSEHOLD CONSUMPTION to surprise to the upside...

... and R&D INVESTMENT SPENDING should also accelerate, providing a tailwind to long-term growth.

#### **CHINA ACTIVITY LEVELS RELATIVE TO 2019**



- U.S. stimulus and inventory rebuilding should benefit exports. The modest shift of consumption from goods to services in the U.S. is likely, but not a major risk.
- Continued strength in exports should drive the return of domestic demand, supported by the "dual circulation" policy objective, which emphasizes investment in innovation, technology and increasing the size of its middle class.

### CHINA EXPENDITURE AND CONSUMPTION GROWTH



- Stock of excess savings worth 6% of annual disposable income can be unwound. Though unlikely to be drawn down as quickly as in the U.S., it provides upside risk to demand.
- Also supporting the revival of consumption includes a recovering labor market and robust consumer confidence and expectations.

#### PRODUCTIVITY GROWTH



- China is targeting 7% of GDP R&D spending per year for the next five years.
   The technological boost should provide legs to the next stage of its economic development.
- Heavy investments in innovation and a "greening" of the economy will allow China's productivity growth to continue outperforming that in the U.S. and Europe.

Source: Bloomberg, Haver and TSLombard. As of April 5, 2021.







Mind the BASE EFFECT this year, particularly in Japan, as it could be the latest challenge to Central Bank credibility. For the rest of the region, INFLATION remains subdued and should lag the recovery.

IMPROVED MACRO RESILIENCY better insulates the region from potential taper tantrum spillovers.

#### JAPAN CORE CPI Y/Y GROWTH



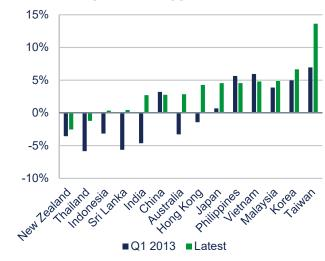
- Even assuming zero M/M growth in inflation, core CPI should experience positive base effects in Japan, bringing it to the highest level since 2015.
- Large inflationary pressures are unlikely to actually materialize, but inflation prints bodes close watching as it may confuse markets and un-anchor expectations.

#### ASIA PACIFIC HEADLINE INFLATION Y/Y



- Inflation remains low still, with certain exceptions (India and the Philippines).
   Inflation surprises have also been lower compared to other regions, suggesting anchored expectations.
- Labor markets are unlikely to be a source of inflation this year. But commodity price increases and supply chain disruptions, together with FX devaluation, are potential risks on the horizon.

#### **CURRENT ACCOUNT BALANCE**



- Compared to the period leading up to the taper tantrum in 2013, current account balances are healthier and FX reserves much higher, covering a larger proportion of short-term external debt.
- Different this time are higher debt levels and wider fiscal deficits. But more active central banks should limit interest rate volatility and make the impact on upside pressure on yields manageable.

Source: Bloomberg, Haver and IMF. As of April 5, 2021.









#### **CONSENSUS FORECAST**

- Our GDP expectations for Japan are higher than consensus, given the tailwind from fiscal spending and the revival in private capex, consistent with a return to pre-pandemic growth levels by 2022
- We also anticipate better-than-expected growth in China through 2022 given a successful pivot towards its dual circulation strategy supporting a gradual revival in internal demand

Economic Growth	04/05/2021	12/31/2018	12/31/2019	12/31/2020	2021 (E)	2022 (E)
Japan Real GDP (Y/Y %)	-1.4	0.6	0.3	-4.9	2.8 🛦	2.1
China Real GDP (Y/Y %)	6.5	6.7	6.0	2.3	8.5 🛦	5.5
Inflation						
Japan CPI (Y/Y %)	-0.4	1.0	0.5	0.0	0.0	0.5
China CPI (Y/Y %)	-0.2	2.1	2.9	2.5	1.6 ▲	2.3
Labor Market						
Japan Unemployment (%)	2.9	2.4	2.4	2.8	3.0 ▼	2.8 ▼
China Unemployment (%)	4.2	3.8	3.6	4.2	3.8	3.6
Rates						
Japan Central Bank	-0.10	-0.10	-0.10	-0.10	0.00	0.00
Japan 2Y Note	-0.12	-0.15	-0.13	-0.13	-0.09	-0.10
Japan 10Y Bond	0.12	-0.01	-0.02	0.02	0.09 🛦	0.09 🛦
China Central Bank	4.35	4.35	4.35	4.35	4.30	4.30
China 2Y Note	2.72	2.75	2.75	2.75	2.84 ▲	2.53 ▼
China 10Y Bond	3.20	3.30	3.13	3.14	3.24 ▲	3.22 ▲
Currencies						
USD/JPY	110.32	110.27	108.61	103.25	106.50 ▲	108.50 ▲
USD/CNY	6.56	6.86	6.98	6.52	6.40 ▲	6.40 ▲

Arrows indicate consensus estimate change compared to one month ago

Note: Unemployment figures are annual averages.

Source: Bloomberg. As of April 5, 2021. (E)—Bloomberg private market consensus estimates.

\*Represents actual data.



### **Central Scenario**

Advanced economies stand a good chance to exit lockdowns in the next few months. The U.S. will mostly reopen in Q2, and Europe should recover from vaccine availability delays a few months later. In these regions, an unprecedented coordination of macroeconomic policies has successfully laid the ground for a strong demand-led growth. Consumers are coming back with a vengeance, ready to shop, dine out, travel, be merry and enjoy the life in the open they so dearly missed.

Hampered by low access to vaccines, the pandemic will affect most emerging and developing markets for longer. Still, many could see their most vulnerable populations protected against the virus in the 18-month horizon of these scenarios. In addition, the global recovery will spill over much earlier through renewed trade and financial linkages.

### "THE BEST OF ALL POSSIBLE WORLDS!" (50% ODDS)

The automatic recovery of demand when developed economies reopen provides an ideal environment for animal spirits. Already, firms have started to invest, supported by exceptionally cheap financing conditions. Public investment will add to the momentum. The U.S. Congress will likely pass massive infrastructure plans and the European Recovery and Resilience funds will be deployed in the next five years for a transformative "green and digital" transition.

Some days, the economy will look like it may overheat and markets may flutter. However, central banks will not fail in their commitment to act as tail risk managers because wounds remain beneath the surface that will keep inflation in check. In the SME sector, not all firms recover from the long lockdowns; for those that do survive, liabilities have built up in savings that now need to be spent in restocking to restart, but also repaid. Solvency remains fragile and labor participation rates do not recover quickly

as firms find they no longer need workers they shed during lockdowns. The acceleration of technology adoption does not reverse. Labor markets will improve, but slack, productivity gains, and increased competition from online commerce keep actual inflation at bay.

China, while taking a longer path to vaccinations, supports growth through its "dual circulation" strategy that benefits from the global recovery, but also strong growth in domestic demand with an expanding social safety net. In addition, the government engages in heavy investments that focus on technological innovation and its ambitious goal of a rapid green transition.

The resulting global capex cycle could, if well executed, set the stage for a rise in secular growth in the years beyond the horizon of this scenario. For now, we keep our title in quotation marks as growth may revert to pre-crisis trends.

#### **Conditions**

- · Continued policy support
- Control of the pandemic

#### Indicators to watch

- Falling savings rate
- Extent of labor market scars (participation rate, employment-to-population ratio, and employment cost index relative to 2019)
- · Rising capex and capacity utilization

#### Scenario risks

- Rising U.S.-China friction over technology
- U.S. decouples and a normal tightening of U.S. financing conditions hurts Europe and EMs
- U.S. twin deficits that exacerbate protectionism and threaten trade and financial stability

The above represent the views of Barings as of April 1, 2021, and are subject to change at any time. These predictions may not come to fruition.



### **Alternative Scenarios**

### **INFLATION ANXIETY (30% ODDS)**

In light of the powerful growth rebound and ongoing discussions about U.S. infrastructure spending, price pressures raise the threat of inflation. Strong private and public demand meets supply chain bottlenecks, giving rise to cost-pushed inflation in oil, food, and other commodities related to the digital and green transition. With supply unable to adjust to the demand boom, inflationary pressures look more persistent than central banks expected. Wages may also take off. Some firms are forced to preserve margins and pass through higher costs to prices, propagating inflation. It starts to make increasing sense to market participants that inflation is really the only solution to reducing the extraordinary public debt burden accumulated during the pandemic—central banks will run the economy hot.

A tug of war takes place between markets and the Fed. Rate hikes and higher inflation become priced in the U.S. yield curve, the risk-free curve of the world. The Fed pushes back against any permanent inflation scare, citing lingering scars and structural disinflationary forces. It remains committed to a calm display, but markets are unconvinced and tantrums ensue. Indeed, investors worry that the Fed's stress on lingering pockets of unemployment will put it well behind the curve when the market recovers. Market volatility raises risk premia and hurts consumer confidence and capex plans. Demand remains strong but not as strong as in "The Best of All Possible Worlds!" scenario.

The Fed regains control of the narrative by talking of yield curve control. In the meantime, **volatility and more expensive, longer-term financing conditions provide a headwind to growth**. Growth momentum is weak after the initial bounce, but inflation picks up along with macroprudential concerns about isolated asset bubbles.

Emerging markets suffer as their incomplete recovery is hindered by tightening financing conditions and a strong dollar.

Heightened tensions about a trade war with China or antagonism with Russia that leads OPEC to reduce oil supplies would only magnify the inflation dynamics described in this scenario.

#### **Conditions**

- · Rising oil and commodities prices
- Persistent bottlenecks

#### Indicators

- Rising inflation expectations
- Higher demand for bitcoin and gold
- · Falling savings rates utilization

#### Scenario risks

 The Fed needs or wants to signal its confidence in the strength of the recovery and talks of unneeded policy support

The above represent the views of Barings as of April 1, 2021, and are subject to change at any time. These predictions may not come to fruition.



### **Alternative Scenarios**

### **GRAVITY PREVAILS (20% ODDS)**

As the pandemic recedes, the rebound in demand is short-lived, because most of the recovery has already occurred. Manufacturing has already been powering back since Q3 2020 and, in services, changes in the pattern of consumption and lingering social restrictions fail to revive those sectors that lag behind. A slowdown starts in Q3 as the reopening boost fades and developed market growth drifts back to pre-crisis levels.

**Monetary policy remains accommodative**. At the lower bound, however, its capacity to relaunch demand turns out limited. Low real rates fail to spur investment, when expected demand remains weak. Only fiscal policy has the power to make a difference.

Governments make it difficult for further funding to be discussed. In the U.S., the early recovery momentum drains the urgency from meaningful infrastructure investment. Without it, corporate capex stalls, too. In Europe, early discussions of fresh fiscal discipline keep the savings rate high, in preparation of future tax payments. Any delays for the Resilience and Recovery plan worsens the scenario. Arm wrestling on the appropriate conditionality required for the disbursement of funds could take place and result in the delay, or cancelation, of public investment plans. This has the worst impact in the weakest countries that need the money most and divergence reappears.

**Confidence declines**. Wounds may reopen. Shops may remain closed and some SMEs become bankrupt. M&As lead to labor shedding and **many firms start to focus on deleveraging**.

**Social unrest could easily flare up**. A sense of inequality, police brutality, poverty, and youth anger would add to downside risks, as would a lingering pandemic, new variants, or vaccination delays.

A trade war with China, and other geopolitical risks, would also hurt badly.

Elections, in Germany, France, potentially Italy, as well as mid-term races in the U.S., could see the expression of anger and radicalism, with nefarious results for the medium term.

#### **Conditions**

- Little further spending in the U.S.
- · Talks of significant tax rises that affect the middle class

#### **Indicators**

- Service PMIs, bankruptcies
- Private savings and investment
- Labor market slack
- Policy announcements

The above represent the views of Barings as of April 1, 2021, and are subject to change at any time. These predictions may not come to fruition.



# **Scenario Matrix**—**Economy**

Scenarios								
		Best of All Worlds		Inflation	Anxiety	Gravity Prevails		
		2021	2022	2021	2022	2021	2022	Comments
	Growth	8%*	5%	5%*	3-4%	5%*	3%	A consumption boom should
U.S.	Inflation	2.5%	1.5-2.0%	2.5-3.5%	1.5-2.0%	1.5-2.0%	2.0-2.5%	turbocharge the recovery as U.S. households' balance sheets look healthy, more support is coming, and
	Unemployment	4%	3.5%	5%	4%	5.5%	4.5%	vaccination progresses expeditiously
	Growth	6%	4%	6%	3%	4%	3%	With vaccine supply shortages coming
Euro Area	Inflation	1.5%	% 1.0-1.5% 1.5-2.5% 1.0-1.5% 1.0-1.5%	1.0-1.5%	1.0-1.5%	to an end, Q2 should see vaccinations speed up and economies reopening in time for the tourist season, while policy		
	Unemployment	6.5%	5%	7.5%	7%	7%	6.5%	support remains unwavering
	Growth	4%	3%	2.5%	2%	3%	2%	Firm commitment to fiscal stimulus and
Japan	Inflation	0.5%	1%	1%	0.5%	0%	0.5%	structural support should limit downside risks to growth, while the slow vaccine
	Unemployment	2.5%	2.5%	3%	2.5%	3%	3%	rollout is a near-term headwind
	Growth	8-9%	6%	8%	5%	7%	5.5%	Signs of plateauing are only a testament to the speed of China's solid,
China	Inflation	2%	2-3%	2-3%	2%	2%	2%	if uneven, recovery. Exports will continue to offset sluggish internal
	Unemployment	3.5%	3.5%	4%	3.5%	4%	3.5%	demand as the global economy accelerates

The above represent the views of Barings as of March 31, 2021 and are subject to change at any time. These predictions may not come to fruition. GDP growth measured as year-over-year.



<sup>\*</sup>Asterisks indicate updated estimates from one month ago.

# **Scenario Matrix**—**Central Bank Policy**

	Scenarios								
Central Bank	Best of All Worlds	Inflation Anxiety	Gravity Prevails	Comments					
FED	Fed Funds Rate: 0% Balance sheet remains accommodative	Fed Funds Rate: 0% Balance sheet turns neutral, relying mostly on forward guidance and threat of Yield Curve Control (YCC)	Fed Funds Rate: 0% Balance sheet remains accommodative and may need to grow	In the Fed is likely to respond very slowly to any upside or downside risks to inflation given its new average inflation targeting (AIT) framework and focus on labor market recovery					
ECB	Some acceleration in inflation may create disagreement on accommodation within the Governing Council but no tightening action	Intervention only in jawboning market pricing	Unwavering accommodation in the form of more QE and generous liquidity provisions	Except for the Inflation Anxiety scenario, inflation will remain subdued and far below its 2% policy target, and the ECB remains under pressure to do more					
ВОЈ	Policy rate stays negative; Balance sheet stays neutral	Policy rate stays negative; Balance sheet stays neutral with emphasis on YCC to keep financial stability in check	Policy rate stays negative; Balance sheet stays neutral with emphasis on YCC to keep expectations in check	The BOJ is going down a narrow path, with YCC the only way to enable policy exit in the future; it has managed the process well so far					
РВОС	Slight tightening bias via macroprudential measures and marginally higher benchmark rates	Tightening bias via macroprudential measures	Slight tightening bias via macroprudential measures	Policymakers are focusing on financial de-risking, likely only intervening if the growth outlook gets meaningfully derailed					

The above represent the views of Barings as of March 30, 2021 and are subject to change at any time. These predictions may not come to fruition. Asterisks indicate updated estimates from one month ago.



# **Scenario Matrix**—Markets

	Scenarios								
Markets	Best of All Worlds	Inflation Anxiety	Gravity Prevails	Comments					
Rates	Policy rates unchanged; 10Y UST around 2-2.5%; curve bear flattens	Policy rates unchanged; 10Y UST around 3%, with overshoots possible	Policy rates unchanged; 10Y UST around 1%; curve bull flattens	Short rates anchored by central bank policy with most of the volatility in the mid- to long-end of the curve					
Corporate Credit	Spreads move tighter, benefitting loans over HY bonds, which would outperform IG amid higher rates	Spreads widen amid tightening financial conditions and credit risks in focus	Spreads range-bound	Spread changes should largely be a function of rates, the exception being the Inflation Anxiety scenario					
Equities	Value and higher-quality cyclicals outperforming	Quality outperforming with leverage a concern	Rotation back into growth and tech	Much of the reopening has already been priced-in so earnings will play a greater role in determining upside					
FX	USD weakness resumes	USD strengthens as U.S. yields rise compared to other developed markets	USD strengthens in flight to safety as growth stalls	A desynchronized growth outlook has been supportive of the USD, but expect this to end toward H2 2021					
Commodities	Industrial metals, energy and gold drift modestly higher	Industrial metals, energy and gold move higher	Oil, copper and gold generally range-bound	Commodities should benefit both from either the tailwind of global economic recovery or increased inflation worries					

The above represent the views of Barings as of March 30, 2021 and are subject to change at any time. These predictions may not come to fruition. Asterisks indicate updated estimates from one month ago.



### **Important Information**

Any forecasts in this document are based upon Barings opinion of the market at the date of preparation and are subject to change without notice, dependent upon many factors. Any prediction, projection or forecast is not necessarily indicative of the future or likely performance. Investment involves risk. The value of any investments and any income generated may go down as well as up and is not guaranteed. Past performance is no indication of current or future performance. PAST PERFORMANCE IS NOT NECESSARILY INDICATIVE OF FUTURE RESULTS. Any investment results, portfolio compositions and or examples set forth in this document are provided for illustrative purposes only and are not indicative of any future investment results, future portfolio composition or investments. The composition, size of, and risks associated with an investment may differ substantially from any examples set forth in this document. No representation is made that an investment will be profitable or will not incur losses. Where appropriate, changes in the currency exchange rates may affect the value of investments. Prospective investors should read the offering documents, if applicable, for the details and specific risk factors of any Fund/Strategy discussed in this document.

For Professional Investors/Institutional Investors only. This document should not be distributed to or relied on by Retail/Individual Investors.

Barings LLC, Barings Securities LLC, Barings (U.K.) Limited, Barings Global Advisers Limited, Barings Australia Pty Ltd, Barings Japan Limited, Baring Asset Management Limited, Baring International Investment Limited, Baring Fund Managers Limited, Baring International Fund Managers (Ireland) Limited, Baring Asset Management (Asia) Limited, Baring SICE (Taiwan) Limited, Baring Asset Management Switzerland Sarl, and Baring Asset Management Korea Limited each are affiliated financial service companies owned by Barings LLC (each, individually, an "Affiliate"), together known as "Barings." Some Affiliates may act as an introducer or distributor of the products and services of some others and may be paid a fee for doing so.

#### NO OFFER:

The document is for informational purposes only and is not an offer or solicitation for the purchase or sale of any financial instrument or service in any jurisdiction. The material herein was prepared without any consideration of the investment objectives, financial situation or particular needs of anyone who may receive it. This document is not, and must not be treated as, investment advice, an investment recommendation, investment research, or a recommendation about the suitability or appropriateness of any security, commodity, investment, or particular investment strategy, and must not be construed as a projection or prediction.

In making an investment decision, prospective investors must rely on their own examination of the merits and risks involved and before making any investment decision, it is recommended that prospective investors seek independent investment, legal, tax, accounting or other professional advice as appropriate. Unless otherwise mentioned, the views contained in this document are those of Barings. These views are made in good faith in relation to the facts known at the time of preparation and are subject to change without notice. Individual portfolio management teams may hold different views than the views expressed herein and may make different investment decisions for different clients. Parts of this document may be based on information received from sources we believe to be reliable. Although every effort is taken to ensure that the information contained in this document is accurate, Barings makes no representation or warranty, express or implied, regarding the accuracy, completeness or adequacy of the information. These materials are being provided on the express basis that they and any related communications (whether written or oral) will not cause Barings to become an investment advice fiduciary under ERISA or the Internal Revenue Code with respect to any retirement plan, IRA investor, individual retirement account or individual retirement annuity as the recipients are fully aware that Barings (i) is not undertaking to provide impartial investment advice, make a recommendation regarding the acquisition, holding or disposal of an investment, act as an impartial adviser, or give advice in a fiduciary capacity, and (ii) has a financial interest in the offering and sale of one or more products and services, which may depend on a number of factors relating to Barings' business objectives, and which has been disclosed to the recipient.

#### OTHER RESTRICTIONS:

The distribution of this document is restricted by law. No action has been or will be taken by Barings to permit the possession or distribution of the document in any jurisdiction, where action for that purpose may be required. Accordingly, the document may not be used in any jurisdiction except under circumstances that will result in compliance with all applicable laws and regulations.

Any service, security, investment or product outlined in this document may not be suitable for a prospective investor or available in their jurisdiction.

Any information with respect to UCITS Funds is not intended for U.S. Persons, as defined in Regulation S under the U.S. Securities Act of 1933, or persons in any other jurisdictions where such use or distribution would be contrary to law or local regulation.

#### INFORMATION:

Barings is the brand name for the worldwide asset management or associated businesses of Barings. This document is issued by one or more of the following entities:

Barings LLC, which is a registered investment adviser with the Securities and Exchange Commission (SEC) under the Investment Advisers Act of 1940, as amended (Barings LLC also relies on section 8.26 of NI 31-103 (international adviser exemption) and has filed the Form 31-103F2 in Ontario, Quebec, British Columbia, Alberta, Nova Scotia, Manitoba, New Brunswick, Newfoundland and Labrador, Prince Edward Island and Saskatchewan);

Barings Securities LLC, which is a registered limited purpose broker-dealer with the Financial Industry Regulatory Authority (Baring Securities LLC also relies on section 8.18 of NI 31-103 (international dealer exemption) and has filed the Form 31-103F2 in Ontario, Quebec, British Columbia, Alberta, Nova Scotia, Manitoba, New Brunswick, Newfoundland and Labrador, Prince Edward Island and Saskatchewan); Barings (U.K.) Limited, which is authorized and regulated by the Financial Conduct Authority in the United Kingdom (Ref No. 194662) and is a Company registered in England and Wales (No. 03005774) whose registered address is 20 Old Bailey, London, EC4M 7BF.

Barings Global Advisers Limited, which is authorized and regulated by the Financial Conduct Authority in the United Kingdom (Ref No. 552931) and is a Company registered in England and Wales (No. 07622519) whose registered address is 20 Old Bailey, London, EC4M 7BF and is a registered investment adviser with the SEC; Baring Asset Management Limited, which is authorized and regulated by the Financial Conduct Authority in the United Kingdom (Ref No. 170601) and is a Company registered in England and Wales (No. 02915887) whose registered address is 20 Old Bailey, London, EC4M 7BF; Baring International Investment Limited, which is authorized and regulated by the Financial Conduct Authority in the United Kingdom (Ref No. 122628), and is a Company registered in England and Wales (No. 01426546) whose registered address is 20 Old Bailey, London, EC4M 7BF, is a registered investment



### **Important Information**

adviser with the SEC (Baring International Investment Limited also relies on section 8.26 of NI 31-103 (international adviser exemption) and has filed the Form 31-103F2 in Quebec and Manitoba; Baring Fund Managers Limited, which is authorized as a manager of collective investment schemes with the Financial Conduct Authority in the United Kingdom and is authorized as an Alternative Investment Fund Manager in several European Union jurisdictions under the Alternative Investment Fund Managers Directive (AIFMD) passport regime;

Baring International Fund Managers (Ireland) Limited), which is authorized as an Alternative Investment Fund Manager in several European Union jurisdictions under the Alternative Investment Fund Managers Directive (AIFMD) passport regime and, since April 28, 2006, as a UCITS management company with the Central Bank of Ireland:

Baring Asset Management Switzerland Sarl, which is authorized by the Switzerland Financial Market Supervisory Authority to offer and/or distribute collective capital investments;

Barings Australia Pty Ltd (ACN 140 045 656), which is authorized to offer financial services in Australia under its Australian Financial Services License (No: 342787) issued by the Australian Securities and Investments Commission;

Baring Asset Management (Asia) Limited, which is licensed by the Securities and Futures Commission of Hong Kong to carry on regulated activities Type 1 (dealing in securities), Type 2 (dealing in futures contracts), Type 4 (advising on securities), Type 5 (advising on futures contracts) and Type 9 (asset management) in Hong Kong in accordance with the requirements set out in the Securities and Futures Ordinance (Cap 571);

Barings Japan Limited, which is registered as a Financial Business Operator (Registration No. 396-KLFB) for Type II Financial Instruments Business, Investment Advisory and Agency Business, and Investment Management Business with the Financial Services Agency in Japan under the Financial Instruments and Exchange Act (Act No. 25 of 1948);

Baring SICE (Taiwan) Limited, an independently operated business (Business license number: 2017 FSCSICE-

Xin- 002; Address: 21 F, No.333, Sec. 1 Keelung Road, Taipei 11012; Taiwan Contact telephone number: 0800 062 068); or

Baring Asset Management Korea Limited, which is authorized by the Korean Financial Services Commission to engage in collective investment business and is registered with the Korean Financial Services Commission to engage in privately placed collective investment business for professional investors, discretionary investment business and advisory business.

Copyright and Trademark

Copyright © 2020 Barings. Information in this document may be used for your own personal use, but may not be altered, reproduced or distributed without Barings' consent.

The BARINGS name and logo design are trademarks of Barings and are registered in U.S. Patent and Trademark Office and in other countries around the world. All rights are reserved.

#### FOR PERSONS DOMICILED IN THE US:

This document is not an offer to sell, nor a solicitation of an offer to buy, limited partnership interests, shares or any other security, nor does it purport to be a description of the terms of or the risks inherent in an investment in any private investment fund ("Fund") described therein. The offer and sale of interests in any such Fund is restricted by law, and is not intended to be conducted except in accordance with those restrictions. In particular, no interest in or security of any of the Fund has been or will be registered under the Securities Act of 1933 (the "Act"). All offers and sales thereof are intended to be non-public, such that interests in and securities of any such Fund will be and remain exempt from having to be so registered. By accepting delivery of this document, the person to whom it is delivered (a) agrees to keep the information contained in the attached document confidential and (b) represents that they are an "accredited investor" as defined in Regulation D promulgated by the Securities and Exchange Commission under the Securities Act of 1933.

FOR PERSONS DOMICILED IN THE EUROPEAN UNION and the EUROPEAN ECONOMIC AREA (EEA):

This information is only made available to Professional Investors, as defined by the Markets in Financial Instruments Directive.

#### FOR PERSONS DOMICILED IN AUSTRALIA:

This publication is only made available to persons who are wholesale clients within the meaning of section 761G of the Corporations Act 2001. This publication is supplied on the condition that it is not passed on to any person who is a retail client within the meaning of section 761G of the Corporations Act 2001. FOR PERSONS DOMICILED IN CANADA:

This confidential marketing brochure pertains to the offering of a product only in those jurisdictions and to those persons in Canada where and to whom they may be lawfully offered for sale, and only by persons permitted to sell such interests. This material is not, and under no circumstances is to be construed as, an advertisement or a public offering of a product. No securities commission or similar authority in Canada has reviewed or in any way passed upon this document or the merits of the product or its marketing materials, and any representation to the contrary is an offence.

FOR PERSONS DOMICILED IN SWITZERLAND:

This is an advertising document.

This material is aimed at Qualified Investors, as defined in article 10, paragraph 3 of the Collective Investment Schemes Act, based in Switzerland. This material is not aimed at any other persons. The legal documents of the funds (prospectus, key investor information document and semi-annual or annual reports) can be obtained free of charge from the representatives named below. For UCITS – The Swiss representative and paying agent for the Funds where the investment manager is Barings (U.K.) Limited is UBS Fund Management (Switzerland) AG, Aeschenplatz 6, CH-4052 Basel. For QIFs – The Swiss representative and paying agent for the Funds where the investment manager is Barings Global Advisers Limited is UBS Fund Management (Switzerland) AG, Aeschenplatz 6, CH-4052 Basel. The Swiss representative and paying agent for Funds where the investment manager is Baring Asset Management Limited is BNP Paribas Securities Services, Paris, succursdale de Zurich, Selnaustrasse 16, 8002 Zurich, Switzerland.

#### FOR PERSONS DOMICILED IN HONG KONG:

Distribution of this document, and placement of shares in Hong Kong, are restricted for funds not authorized under Section 104 of the Securities and Futures Ordinance of Hong Kong by the Securities and Futures Commission of Hong Kong. This document may only be distributed, circulated or issued to persons who are professional investors under the Securities and Futures Ordinance and any rules made under that Ordinance or as otherwise permitted by the Securities and Futures Ordinance. The contents of



### **Important Information**

this document have not been reviewed by any regulatory authority in Hong Kong. You are advised to exercise caution in relation to the offer. If you are in any doubt about any of the contents of this document, you should obtain independent professional advice.

FOR PERSONS DOMICILED IN SOUTH KOREA:

Neither this document nor Barings is making any representation with respect to the eligibility of any recipients of this document to acquire interests in the Fund under the laws of Korea, including but without limitation the Foreign Exchange Transaction Act and Regulations thereunder. The Fund may only be offered to Qualified Professional Investors, as such term is defined under the Financial Investment Services and Capital Markets Act, and this Fund may not be offered, sold or delivered, or offered or sold to any person for re-offering or resale, directly or indirectly, in Korea or to any resident of Korea except pursuant to applicable laws and regulations of Korea.

FOR PERSONS DOMICILED IN SINGAPORE:

This document has been prepared for informational purposes only, and should not be considered to be an advertisement or an offer for the sale or purchase or invitation for subscription or purchase of interests in the Fund. This document has not been registered as a prospectus with the Monetary Authority of Singapore. Accordingly, statutory liability under the SFA in relation to the content of prospectuses would not apply. This document or any other material in connection with the offer or sale, or invitation for subscription or purchase of interests in the Fund, may not be circulated or distributed to persons in Singapore other than (i) to an institutional investor pursuant to Section 304 of the Securities and Futures Act, Chapter 289 of Singapore (the "SFA"), (ii) to a relevant person pursuant to Section 305 of the SFA, or (iii) otherwise pursuant to, and in accordance with the conditions of, any other applicable provision of the SFA.

FOR PERSONS DOMICILED IN TAIWAN:

The Shares of in the nature of securities investment trust funds are being made available in Taiwan only to banks, bills houses, trust enterprises, financial holding companies and other qualified entities or institutions (collectively, "Qualified Institutions") pursuant to the relevant provisions of the Taiwan Rules Governing Offshore Funds (the "Rules") or as otherwise permitted by the Rules. No other offer or sale of the Shares in Taiwan is permitted. Taiwan's qualified Institutions which purchase the Shares may not sell or otherwise dispose of their holdings except by redemption, transfer to a Qualified Institution, transfer by operation of law or other means approved by Taiwan Financial Supervisory Commission. Investors should note that if the Shares are not in the nature of securities investment trust funds, they are not approved or reported for effectiveness for offering, sales, issuance or consultation by Taiwan Financial Supervisory Commission. The information relating to the shares in this document is for information only and does not constitute an offer, recommendation or solicitation in Taiwan. FOR PERSONS DOMICILED IN JAPAN:

This material is being provided for information purposes only. It is not an offer to buy or sell any Fund interest or any other security. The Fund has not been and will not be registered pursuant to Article 4, Paragraph 1 of the Financial Instruments and Exchange Act of Japan (Act No. 25 of 1948) and, accordingly, it may not be offered or sold, directly or indirectly, in Japan or to, or for the benefit, of any Japanese person or to others for re-offering or resale, directly or indirectly, in Japan or to any Japanese person except under circumstances which will result in compliance with all applicable laws, regulations and guidelines promulgated by the relevant Japanese governmental and regulatory authorities and in effect at the relevant time. For this purpose, a "Japanese person" means any person resident in Japan, including any corporation or other entity organized under the laws of Japan. FOR PERSONS DOMICILED IN PERU:

The Fund is not registered before the Superintendencia del Mercado de Valores (SMV) and it is placed by means of a private offer. SMV has not reviewed the information provided to the investor. This document is only for the exclusive use of institutional investors in Peru and is not for public distribution. FOR PERSONS DOMICILED IN CHILE:

Esta oferta privada se acoge a las disposiciones de la norma de carácter general nº 336 de la superintendencia de valores y seguros, hoy comisión para el mercado financiero. Esta oferta versa sobre valores no inscritos en el registro de valores o en el registro de valores extranjeros que lleva la comisión para el mercado financiero, por lo que tales valores no están sujetos a la fiscalización de ésta; Por tratar de valores no inscritos no existe la obligación por parte del emisor de entregar en chile información pública respecto de los valores sobre los que versa esta oferta; Estos valores no podrán ser objeto de oferta pública mientras no sean inscritos en el registro de valores correspondiente.

As of December 31, 2020.

